


Industry Trends

May 2023 experienced a -18% decline vs. 2022 for dollars. Units decline -10% and average price decline -10% in the latest month (\$18.26). Vehicles (+3%) was the only supercategory that grew this month, meanwhile building sets (-27%), Dolls (-27%) and Infant/Toddler/Preschool Toys (-17%) were the 3 largest decliners. For YTD May, total dollars declined by -10% vs. 2022 as Building Sets dropped -15% (-\$11.8M) and was the largest YTD declining category followed by Dolls -20% (-\$8.6M). For Global YTD May, dollars declined by -6%.

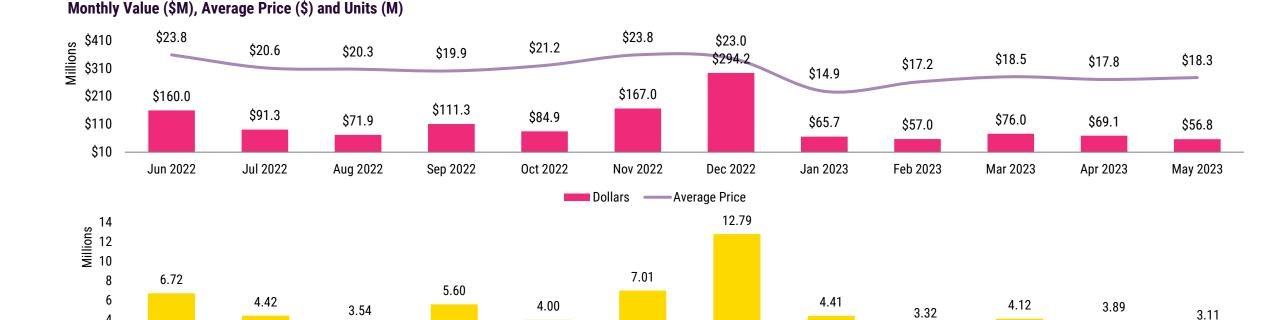






Monthly Trend

For May 2023, Building Sets continue to be the largest dollar made category, but was also the largest dollar decline -27%. The next following largest dollar made supercategories were Infant/Toddler/Preschool Toys, Dolls, Vehicles, Games/Puzzles and Outdoor & Sports Toys. Average price was \$20.19 and declined to \$18.26 for May 2023 driven from both licensed and unlicensed toys.



Nov 2022

Units

Dec 2022

Jan 2023



2

Jun 2022

Jul 2022

Aug 2022

Sep 2022

Oct 2022

Apr 2023

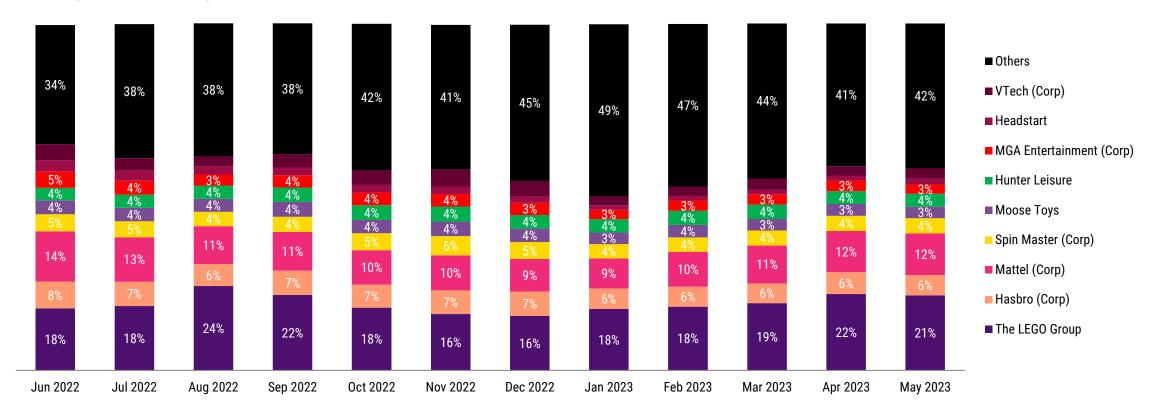
Mar 2023

Feb 2023

May 2023

Corporate Manufacturers Trends

For May 2023, LEGO is the leading dollar manufacturer but dropped in dollars and -4 share points. Zuru had the largest dollar growth with +1 share point increase driven from Rainbocorns and Smashers. Star Wars is the leading dollar property, followed by Pokémon and Hot Wheels. As for YTD May 2023, the largest dollar gaining properties continues to be Pokémon, followed by Hot wheels and Squishmallows. The top 3 leading manufacturer dollar gainers for YTD May are Banter Toys, followed by Zuru and Newell Brands.

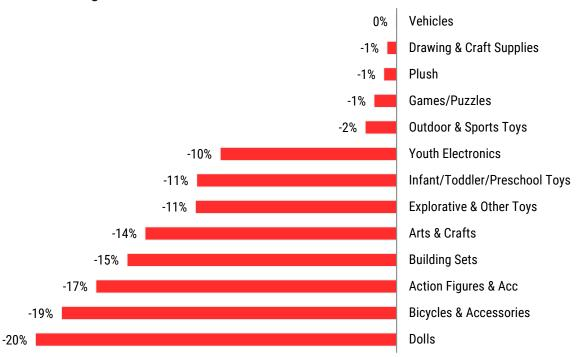





Category Trends

There were no categories that grew for YTD May 2023, but this month vs. YGO had Vehicles growing +3% and this was mainly driven from Hot Wheels and The Fast and The Furious. Games/Puzzles declined -8%, but Strategic Trading Card Games grew +11% within this category. Building Sets dropped -27% (-\$4.6M) driven from LEGO Icons, Jurassic Park/World and LEGO Technic.

% Value Change YTD





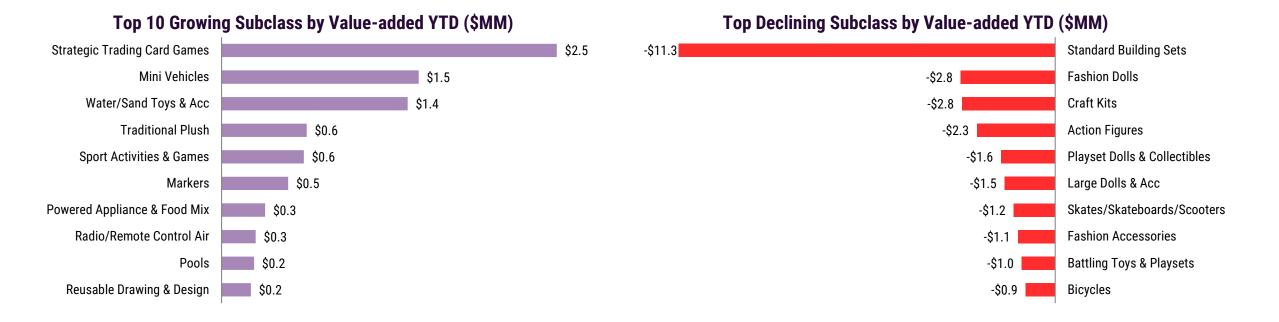






Subclass Trends

Vehicles was the only supercategory which grew this month, Mini Vehicles grew +42% (+\$607K) driven from Hot Wheels. Despite Games/Puzzles declining -8%, Strategic Trading Card Games is the 2nd top subclass gainer, adding +\$185K which is a +11% growth driven from Pokémon. Standard Building Sets continues to drop this month -27% (-\$4.4M) from LEGO Icons, LEGO Technic and Jurassic Park/World.





Property Trends

Top 5 new properties May'23 vs. May'22

#1 - Peugeot

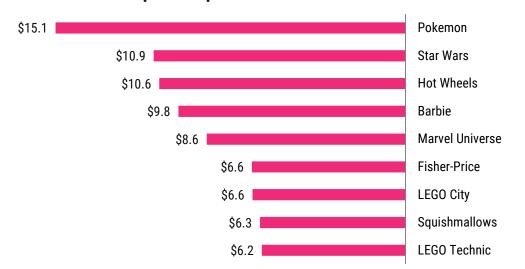
#2 - Super Mario Brothers

#3 – Avatar The Movie

#4 – Aphmau

#5 - LEGO Indiana Jones

Top 10 Properties YTD



Top 5 dollar gaining properties May'23 vs. May'22

#1 - Hot Wheels

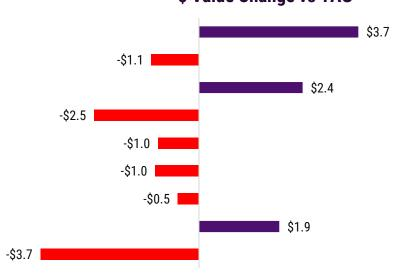
#2 - LEGO Star Wars

#3 - LEGO Speed Champions

#4 – Pokémon

#5 – Gabby's Dollhouse

\$ Value Change vs YAG





Millions

Millions

For more information

Contact Circana, Inc. and Circana Group, L.P. at 866-444-1411 or email contactnpd@npd.com, or your account representative below.

Amelia Eng

Senior Account Manager <u>Amelia.Eng@circana.com</u> +61 418 500 547

Jim Thach

Account Manager
Jim.Thach@circana.com
+61 428 001 154

About Contact Circana, Inc. and Circana Group, L.P.

The Circana, Inc. provides market information and business solutions that drive better decision-making and better results. The world's leading brands rely on us to help them get the right products in the right places for the right people. Practice areas include apparel, appliances, automotive, beauty, consumer electronics, diamonds, e-commerce, entertainment, fashion accessories, food consumption, foodservice, footwear, home, mobile, office supplies, retail, sports, technology, toys, video games, and watches / jewelry.

For more information visit us at <u>circana.com</u>

Follow us on Twitter: @Circana

